

Rijkswaterstaat Ministry of Infrastructure and the Environment

Speed Management

The Netherlands Herman Moning MSc

1 September 2015, Warsaw





Measures are essential for limiting the negative effects of driving too fast and at inappropriate speeds

The next steps are important:

- 1. Safe en credible speed limits need to be determined in relation to the function (lay-out) of the road in the whole road network
- 2. ... in combination with dynamic and variable speed limits (such as weather conditions and traffic situation)
- 3. The road user has to know the local speed limit
- 4. Where necessary, local infrastructural measures must be used to enforce a safe speed.
- 5. Enforcement remains essential for the group of drivers that continues to speed
- 6. It is important to inform the road user by means of public information campaigns and education about the importance of speed management



 Safe en credible speed limits need to be determined in relation to the function (lay-out) of the road in the whole network

If all cars were able to keep the speed limit, there would be 30% less fatalities

The complete road network in the Netherlands is a classified system of

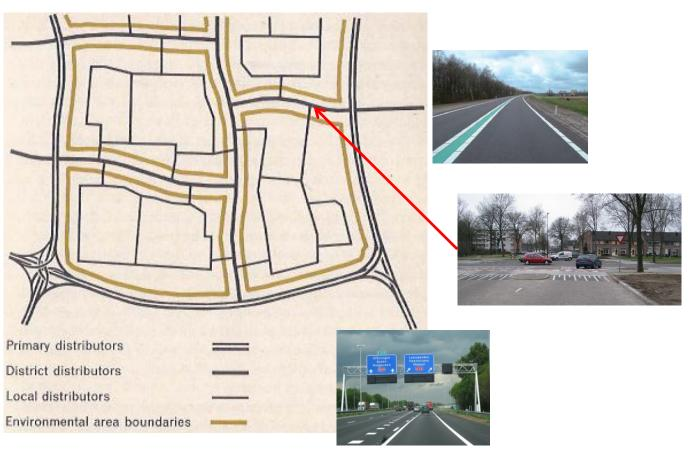
- \Rightarrow Through roads
- ⇒ Distributor roads
- ⇒ Access roads

Homogeneity of mass and/or speed and direction

Predictability of road course and road user behaviour by a recognizable road design



Classification of the road network





 Safe en credible speed limits need to be determined in relation to the function (lay-out) of the road in the whole network

Speed limit is safe and credible and in line with the lay-out and the surroundings

Specific characteristics of the road will influence the speed

Granden Herenven Hogerer Mappel Mappe

 \Rightarrow Through roads







⇒ Distributor roads







⇒ Access roads









1. Safe en credible speed limits need to be determined in relation to the function (lay-out) of the road in the whole network

Speed limits in the Netherlands:

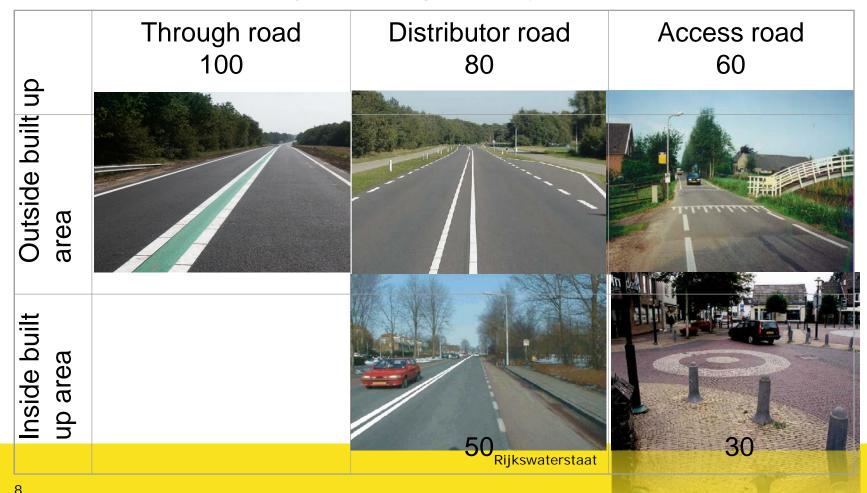
- 130 km/h on motorways (since 1 September 2012);
- 100 km/h on trunk roads;
- 80 km/h on other rural roads; and
- 50 km/h on urban roads.

Possible speed limits dependent from their function in the network:

- \Rightarrow 30 or 70 km/h on urban roads,
- \Rightarrow 100, 80, 60 km/h on rural roads, and
- \Rightarrow 130, 120, 100 or 80 km/h on motorways



Most important markings for recognisability





2. ... in combination with dynamic and variable speed limits (such as

weather conditions and traffic situation)

Dynamic speed on motorways

130/120 - 90 - 70 - 50

Static speed on motorways

- Speed limit 90 during wet surface
- During the period 06-19hrs 100 or 12
- During the period 19-06hrs 130





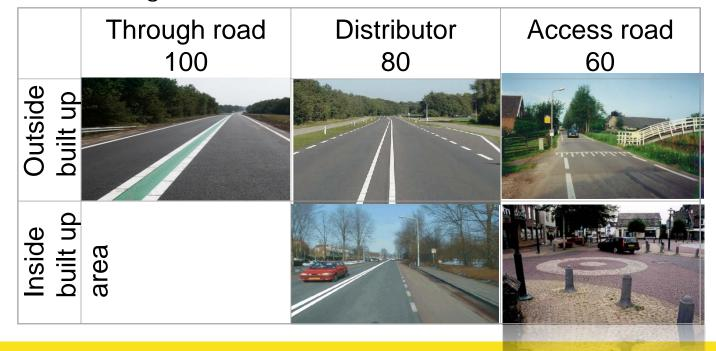




3. The road user has to know the local speed limit

The local speed limit is indicated by a road sign Sometimes by road marking









De standaardmaten voor verkeersdrempels De tengte van de verkeersdrempel is afhankelijk van de toegestane maximumsnelheid. De meest gangbare hoogte is 12 centimeter. 60 hoogte 12 cm lengte 12 meter 50 12 cm 12 meter 20 12 cm 4.8 meter

Speed management

4. Where necessary, local infrastructural measures must be used to

enforce a safe speed.

Speed humps especially in the vicinity of schools, pedestrian crossings But also at intersections











5. Police Enforcement remains essential for the group of drivers that continuous to speed

- Fixed Speed cameras
- Inconspicuous position police car
- Roadside checks/Apprehension
- Laser gun
- Video car
- Point to point cameras (average speed check)
- Speed cameras combined with traffic lights (intersection speed and red light)

Agreement with Regional parties like Provinces (responsable for Road safety) and Municipalities





6. It is important to inform the road user by means of public information campaigns and education about the importance of speed management

- Pupils at primary school in order to influence their parents
- Pupils at secondary schools: the moped training gives the possibility for paying attention for driving too fast
- Driver training: future drivers have to learn all about safe speeds
- Public information about surveillance, speed humps and the effects of driving too fast









Summary Presentation

- Safe en credible speed limits need to be determined in relation to the function (lay-out) of the road in the whole road network
- 2. ... in combination with dynamic and variable speed limits (such as weather conditions and traffic situation)
- 3. The road user has to know the local speed limit
- 4. Where necessary, local infrastructural measures must be used to enforce a safe speed.
- 5. Police Enforcement remains essential for the group of drivers that continues to speed
- It is important to inform the road user by means of public information campaigns and education about the importance of speed management



Sustainable Safety Principle Description

- 1. Functionality of roads Monofunctionality of roads as either through roads, distributor roads, or access roads in a hierarchically structured road network
- 2. Homogeneity of mass and/or speed and direction Equality of speed, direction, and mass at moderate and high speeds
- 3. Predictability of road course and road user behaviour by a recognizable road design Road environment and road user behaviour that support road user expectations through consistency and continuity of road design
- 4. Forgivingness of the environment and of road users Injury limitation through a forgiving road environment and anticipation of road user behaviour
- 5. State awareness by the road user Ability to assess one's capacity to handle the driving task